IPI Partners III

Focused on Investing in Data Centers & Other Connectivity Related Real Assets



Rhode Island State Investment Commission August 2023











Important Information

THIS DOCUMENT IS NOT A BROAD SOLICITATION AND WAS PREPARED FOR REVIEW EXCLUSIVELY BY THE RHODE ISLAND STATE INVESTMENT COMMISSION.

THE INFORMATION CONTAINED IN THIS PRESENTATION (THIS "PRESENTATION") IS PROVIDED FOR INFORMATIONAL AND DISCUSSION PURPOSES ONLY AND IS NOT, AND MAY NOT BE RELIED ON IN ANY MANNER, AS LEGAL, TAX OR INVESTMENT ADVICE OR AS AN OFFER TO SELL OR A SOLICITATION OF AN OFFER TO BUY LIMITED PARTNERS (THE "INTERESTS") IN ANY INVESTMENT VEHICLE MANAGED BY IPI PARTNERS, LLC ("IPI PARTNERS" OR "IPI", AND ANY SUCH VEHICLE, AN "INVESTMENT VEHICLE"). THE INFORMATION CONTAINED IN THIS PRESENTATION WILL BE QUALIFIED IN ITS ENTIRETY BY REFERENCE TO SUCH INVESTMENT VEHICLE'S PRIVATE PLACEMENT MEMORANDUM (AS AMENDED FROM TIME TO TIME), THE LIMITED PARTNERSHIP AGREEMENTS AND SUBSCRIPTION DOCUMENTS (TOGETHER, THE "OFFERING DOCUMENTS"). NO PERSON HAS BEEN AUTHORIZED TO MAKE ANY STATEMENT CONCERNING AN INVESTMENT VEHICLE OTHER THAN AS SET FORTH IN THE OFFERING DOCUMENTS AND ANY SUCH STATEMENTS, IF MADE, MAY NOT BE RELIED UPON.

THE INTERESTS HAVE NOT BEEN APPROVED OR DISAPPROVED BY THE U.S. SECURITIES AND EXCHANGE COMMISSION (THE "SEC") OR BY THE SECURITIES REGULATORY AUTHORITY OF ANY STATE OR OF ANY OTHER JURISDICTION. THE INTERESTS HAVE NOT BEEN REGISTERED UNDER THE U.S. SECURITIES ACT OF 1933, AS AMENDED, THE SECURITIES LAWS OF ANY OTHER STATE OR THE SECURITIES LAWS OF ANY OTHER JURISDICTION, NOR IS SUCH REGISTRATION CONTEMPLATED. NO INVESTMENT VEHICLE WILL BE REGISTERED AS AN INVESTMENT COMPANY UNDER THE U.S. INVESTMENT COMPANY ACT OF 1940, AS AMENDED (THE "INVESTMENT COMPANY ACT"). CONSEQUENTLY, LIMITED PARTNERS OF AN INVESTMENT VEHICLE ARE NOT AFFORDED THE PROTECTIONS OF THE INVESTMENT COMPANY ACT.

THE INFORMATION CONTAINED HEREIN MUST BE KEPT STRICTLY FOR THE RHODE ISLAND STATE INVESTMENT COMMISSION AND MAY NOT BE REPRODUCED OR REDISTRIBUTED TO ANY PERSON IN ANY FORMAT WITHOUT THE APPROVAL OF IPI PARTNERS. AS A CONDITION TO RECEIVING THIS PRESENTATION, EACH RECIPIENT HEREOF IS DEEMED TO HAVE AGREED: (I) NOT TO REPRODUCE OR DISTRIBUTE THE INFORMATION CONTAINED HEREIN, IN WHOLE OR IN PART, EXCEPT TO ANY EMPLOYEE, AGENT OR REPRESENTATIVE DIRECTLY CONCERNED WITH THE RECIPIENT'S RELATIONSHIP WITH IPI PARTNERS, WHO AGREES TO BE BOUND BY THIS PARAGRAPH; (II) TO RETURN THIS PRESENTATION TO IPI PARTNERS OR DESTROY IT PROMPTLY UPON REQUEST; AND (III) TO BE RESPONSIBLE FOR ANY DISCLOSURE OF THIS PRESENTATION, BY SUCH PERSON OR ANY OF ITS EMPLOYEES, AGENTS OR REPRESENTATION OF ANY GOVERNMENTAL OR NON-GOVERNMENTAL ENTITY, IT IS ACKNOWLEDGED THAT THE INFORMATION CONTAINED HEREIN IS FOR THE RHODE ISLAND STATE INVESTMENT COMMISSION, PROPRIETARY AND A TRADE SECRET.

AN INVESTMENT IN AN INVESTMENT VEHICLE WILL INVOLVE SIGNIFICANT RISKS, INCLUDING LOSS OF THE ENTIRE INVESTMENT. PRIVATE INVESTMENT FUNDS, SUCH AS THE INVESTMENT VEHICLES, ARE SPECULATIVE INVESTMENTS AND ARE NOT SUITABLE FOR ALL INVESTORS, NOR DO THEY REPRESENT A COMPLETE INVESTMENT PROGRAM. AN INVESTMENT VEHICLE IS AVAILABLE ONLY TO QUALIFIED INVESTORS WHO ARE COMFORTABLE WITH THE SUBSTANTIAL RISKS ASSOCIATED WITH INVESTING IN PRIVATE INVESTMENT FUNDS.

THE FOLLOWING (WHICH DOES NOT PURPORT TO BE A COMPLETE ENUMERATION OR EXPLANATION OF THE RISKS INVOLVED IN AN INVESTMENT IN AN INVESTMENT VEHICLE) ARE AMONG THE RISK FACTORS THAT INVESTORS SHOULD CONSIDER: (I) THE INTERESTS WILL BE ILLIQUID, AS THERE IS NO SECONDARY MARKET FOR THE INTERESTS AND NONE IS EXPECTED TO DEVELOP; (II) THERE WILL BE RESTRICTIONS ON TRANSFERRING THE INTERESTS; (III) INVESTMENTS MAY BE LEVERAGED AND THE INVESTMENT PERFORMANCE MAY BE VOLATILE; (IV) FEES AND EXPENSES CHARGED IN CONNECTION WITH AN INVESTMENT IN AN INVESTMENT VEHICLE MAY BE HIGHER THAN FEES AND EXPENSES OF OTHER INVESTMENT ALTERNATIVES AND MAY OFFSET PROFITS, IF ANY; (IV) INVESTORS SHOULD HAVE THE FINANCIAL ABILITY AND WILLINGNESS TO ACCEPT THE RISK CHARACTERISTICS OF AN INVESTMENT VEHICLE WILL HAVE TOTAL INVESTMENT AUTHORITY OVER ITSELF AND, THEREFORE, AN INVESTOR IN SUCH INVESTMENT VEHICLE WOULD NEED TO RELY ON IPI PARTNERS' DECISION MAKING SKILLS; (VI) AN INVESTMENT VEHICLE COULD BE HIGHLY CONCENTRATED IN A GIVEN SECTOR OR INVESTMENT AND, THEREFORE, AN INVESTMENT IN SUCH INVESTMENT VEHICLE IS ONLY APPROPRIATE FOR A PORTION OF AN INVESTOR'S PORTFOLIO; (VII) THE INSTRUMENTS IN WHICH AN INVESTMENT VEHICLE INVESTS MAY INVOLVE COMPLEX TAX STRUCTURES WHICH COULD RESULT IN DELAYS IN DISTRIBUTING IMPORTANT TAX INFORMATION TO INVESTORS; AND (VIII) AN INVESTMENT VEHICLE AND IPI PARTNERS ARE SUBJECT TO CERTAIN POTENTIAL CONFLICTS OF INTEREST, AND THERE CAN BE NO ASSURANCE THAT ANY SUCH CONFLICT WILL BE RESOLVED IN FAVOR OF SUCH INVESTMENT VEHICLE OR ITS INVESTORS.

IN CONSIDERING ANY PERFORMANCE DATA CONTAINED HEREIN, INVESTORS SHOULD BEAR IN MIND THAT NEITHER PAST NOR PROJECTED PERFORMANCE (INCLUDING ANY PROJECTED PERFORMANCE FROM A THIRD-PARTY APPRAISAL OR VALUATION) IS INDICATIVE OF FUTURE RESULTS AND THERE CAN BE NO ASSURANCE THAT AN INVESTMENT VEHICLE WILL ACHIEVE COMPARABLE RESULTS OR BE ABLE TO AVOID LOSSES. NOTHING CONTAINED HEREIN SHOULD BE DEEMED TO BE A PREDICTION OF FUTURE PERFORMANCE OF AN INVESTMENT VEHICLE. NET METRICS INCLUDED HEREIN REFLECT RETURNS CALCULATED AT THE FUND LEVEL AFTER THE DEDUCTION OF CARRIED INTEREST (WHETHER ACCRUED OR DISTRIBUTED), AND EXPENSES CHARGED DIRECTLY TO THE APPLICABLE FUND, INCLUDING, BUT NOT LIMITED TO, THE MANAGEMENT FEE, AND ARE CALCULATED FROM THE PERSPECTIVE OF AN INVESTOR THAT PARTICIPATED IN THE APPLICABLE FUND'S INITIAL CLOSING AND IS SUBJECT TO A MANAGEMENT FEE RATE OF 1.5% AND A CARRIED INTEREST RATE OF 20% ABOVE A 7% ANNUALIZED RETURN. NET PERFORMANCE FIGURES TAKE INTO ACCOUNT LEVERAGE, WHICH MAY MAGNIFY RETURNS AND MAKE THEM HIGHER THAN WHAT THEY WOULD HAVE BEEN WITHOUT THE USE OF SUCH LEVERAGE. NET PERFORMANCE FIGURES DO NOT REFLECT THE INVESTMENT PERFORMANCE EXPERIENCED BY ANY ACTUAL INVESTOR IN THE APPLICABLE FUND AND SHOULD BE CONSIDERED HYPOTHETICAL.

Important Information (continued)

INVESTORS SHOULD MAKE THEIR OWN INVESTIGATIONS AND EVALUATIONS OF THE INFORMATION CONTAINED HEREIN. EACH INVESTOR SHOULD CONSULT ITS OWN ATTORNEY, BUSINESS ADVISER AND TAX ADVISER AS TO LEGAL, BUSINESS, TAX AND RELATED MATTERS CONCERNING THE INFORMATION CONTAINED HEREIN AND THE INTERESTS.

EXCEPT WHERE OTHERWISE INDICATED HEREIN, THE INFORMATION CONTAINED HEREIN, INCLUDING STATEMENTS CONCERNING FINANCIAL MARKET TRENDS, IS BASED ON MATTERS AS THEY EXIST AS OF THE DATE OF PREPARATION AND NOT AS OF ANY FUTURE DATE AND WILL NOT BE UPDATED OR OTHERWISE REVISED TO REFLECT INFORMATION THAT SUBSEQUENTLY BECOMES AVAILABLE, OR CIRCUMSTANCES EXISTING OR CHANGES OCCURRING AFTER THE DATE HEREOF.

CERTAIN INFORMATION CONTAINED HEREIN CONSTITUTES "FORWARD-LOOKING STATEMENTS," WHICH CAN BE IDENTIFIED BY THE USE OF FORWARD-LOOKING TERMINOLOGY SUCH AS "MAY," "WILL," "SHOULD," "EXPECT," "ANTICIPATE," "TARGET," "PROJECT," "ESTIMATE," "INTEND," "CONTINUE" OR "BELIEVE," OR THE NEGATIVES THEREOF OR OTHER VARIATIONS THEREON OR COMPARABLE TERMINOLOGY. DUE TO VARIOUS RISKS AND UNCERTAINTIES, ACTUAL EVENTS OR RESULTS OR THE ACTUAL PERFORMANCE OF AN INVESTMENT VEHICLE MAY DIFFER MATERIALLY FROM THOSE REFLECTED OR CONTEMPLATED IN SUCH FORWARD-LOOKING STATEMENTS. INVESTORS IN SUCH INVESTMENT VEHICLE SHOULD NOT RELY ON THESE FORWARD-LOOKING STATEMENTS IN DECIDING WHETHER TO ROLL OR REDEEM THEIR INTERESTS IN SUCH INVESTMENT VEHICLE.

CERTAIN INFORMATION CONTAINED HEREIN HAS BEEN OBTAINED FROM SOURCES OUTSIDE OF IPI PARTNERS. WHILE SUCH INFORMATION IS BELIEVED TO BE RELIABLE FOR THE PURPOSES USED HEREIN, NEITHER IPI PARTNERS NOR ANY OF ITS AFFILIATES OR PARTNERS, MEMBERS OR EMPLOYEES, ASSUME ANY RESPONSIBILITY FOR THE ACCURACY OF SUCH INFORMATION.

NEITHER IPI PARTNERS NOR ANY OF ITS AFFILIATES HAVE PROVIDED OR WILL PROVIDE ANY RECOMMENDATION TO INVESTORS AS TO WHETHER TO MAKE AN INVESTMENT IN AN INVESTMENT VEHICLE. SUCH DECISION MUST BE MADE BY THE INVESTORS SOLELY ON THE BASIS OF THE THEIR OWN (AND THEIR ADVISORS') ANALYSIS OF THE FINANCIAL, LEGAL, TAX AND OTHER INFORMATION PROVIDED IN THE OFFERING DOCUMENTS. THIS PRESENTATION DOES NOT IN ANY WAY PURPORT TO PROVIDE GUIDANCE TO INVESTORS AS TO THE ECONOMIC MERIT OF THE AN INVESTMENT IN SUCH INVESTMENT VEHICLE.

REFERENCES HEREIN TO IRON POINT PARTNERS AS A SPONSOR OF IPI PARTNERS SHALL BE DEEMED REFERENCES TO AN AFFILIATE OF IRON POINT PARTNERS.

IPI Partners at a Glance

WE BELIEVE IPI IS A PREMIER GLOBAL INVESTMENT PLATFORM WITH A SUCCESSFUL TRACK RECORD OF INVESTING IN DATA CENTERS AND COMPLEMENTARY REAL ASSETS

IPI Platform History

- 2016 2017 | Formed to acquire, develop, own, and operate high-quality assets to support growth of the Cloud and technology enabled services platforms
- 2018 2019 | Successful execution of a differentiated strategy resulting in deep hyperscale relationships and a demonstrated track record
- 2020 2023+ | Owner of one of the largest private data center portfolios in the world with a global team and reach

Generational Global Opportunity

- Massive explosion of data driving transformation of storage infrastructure via Cloud Service Providers (CSPs)
- Key global markets evolving rapidly with need from hyperscale companies for more facilities and larger deployments, resulting in a need for development teams to "think global, execute local"
- Attractive economics with many projects pre-leased by high quality tenants

Differentiated & Focused Investment Strategy

- Deep partnerships and alignment with tech giants to solve their infrastructure problems as they expand across markets
 They grow - we both win
- Pure-play strategy focused exclusively on investments in data centers and synergistic complementary assets since inception
- Strategic capital leveraging collective networks of ICONIQ and Iron Point, providing valuable insights into leading tech companies and growth of the Cloud

Industry Leading Team & Performance

- 12+ billion invested¹ to date by existing funds
- IPI team includes 40+ investment professionals complemented by experienced operating professionals at controlled platforms
- Actively investing with a deep pipeline of hyperscale focused opportunities

^{1.} Includes capital invested in and reserved for IPI Fund I and IPI Fund II investments as of June 30, 2023. There can be no assurance that the capital reserved will be invested.

IPI has Built a Leading Global Data Center Portfolio



^{1.} Portfolio data reflected above is as of March 31, 2023

^{2.} Switzerland includes Geneva, Zurich, and Avenches

^{3.} Frankfurt deposit was funded in 2022. Closing is scheduled for 2H2023.

There can be no assurance that any data centers in development/planned development will be completed.

^{4.} In certain cases, operational facilities will also include a portion of a campus that is under active construction, for which both portions are included in the reflected count. There can be no assurance that any of the underconstruction facilities will be completed or that the owned land parcels will be developed.

IPI Team and Strategic Resources



SITE SELECTION & DEVELOPMENT



Sean Ivery Managing Director



Luke Gilpin Director



Richard Redstone Director, EMEA



Matt Weisberg Director



Josh Friedman Managing Director



Robert Hartog Managing Director, **EMEA**

LEGAL



Chris Jensen Managing Director



ACQUISITIONS & INVESTMENT MANAGEMENT

Tae Kim Managing Director, APAC



Lauren Sullivan Director

CAPITAL SOLUTIONS



Jack Viellieu Director



Erik van den Berg Director, EMEA

INDUSTRY

Jim Smith

Senior Advisor

ASSET MGMT

Devin Donnelly

Director

CAPITAL MARKETS





Alexey Teplukhin Managing Director




James MacDonald Director

RISK & OPTIMIZATION




Gavin Flynn Director



ESG

Bethany Gorham Head of ESG



Alexa Singer Head of Capital Solutions



Lee Lesley
Head of Marketing & Communications

COMPLIANCE




Jason Craig



Alan Chen Deputy CCO & Assoc. Counsel



Nitin Sathe General Counsel



Megan Pirooz Assoc. General Counsel

FINANCE & OPERATIONS



Brad Berkley



Katie Abouzahr Director

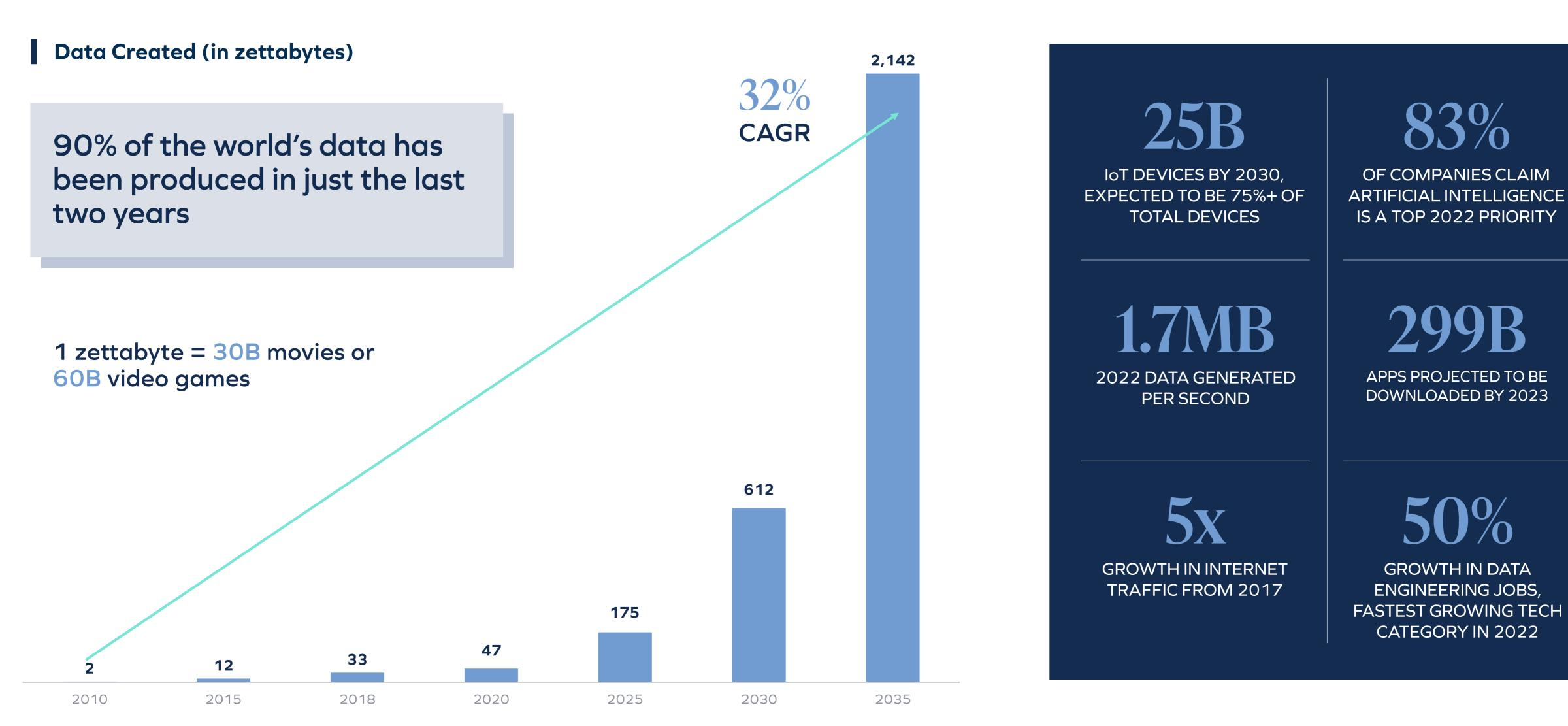
GLOBAL OFFICES

LANGUAGES

EMPLOYEES

WOMEN OR MINORITIES¹

Dramatic Rise in Data Demand Driving Digital Transformation



Sources: U.S. Chamber of Commerce, "Big Data and What it Means" and Equinix Analyst Day Investor 2021 Executive Presentations.

Opportunity Driver: Globalization

OUR CUSTOMERS ARE CONTINUING TO GLOBALIZE RAPIDLY AND NEED PARTNERS TO HELP THEM MEET THEIR CAPACITY REQUIREMENTS

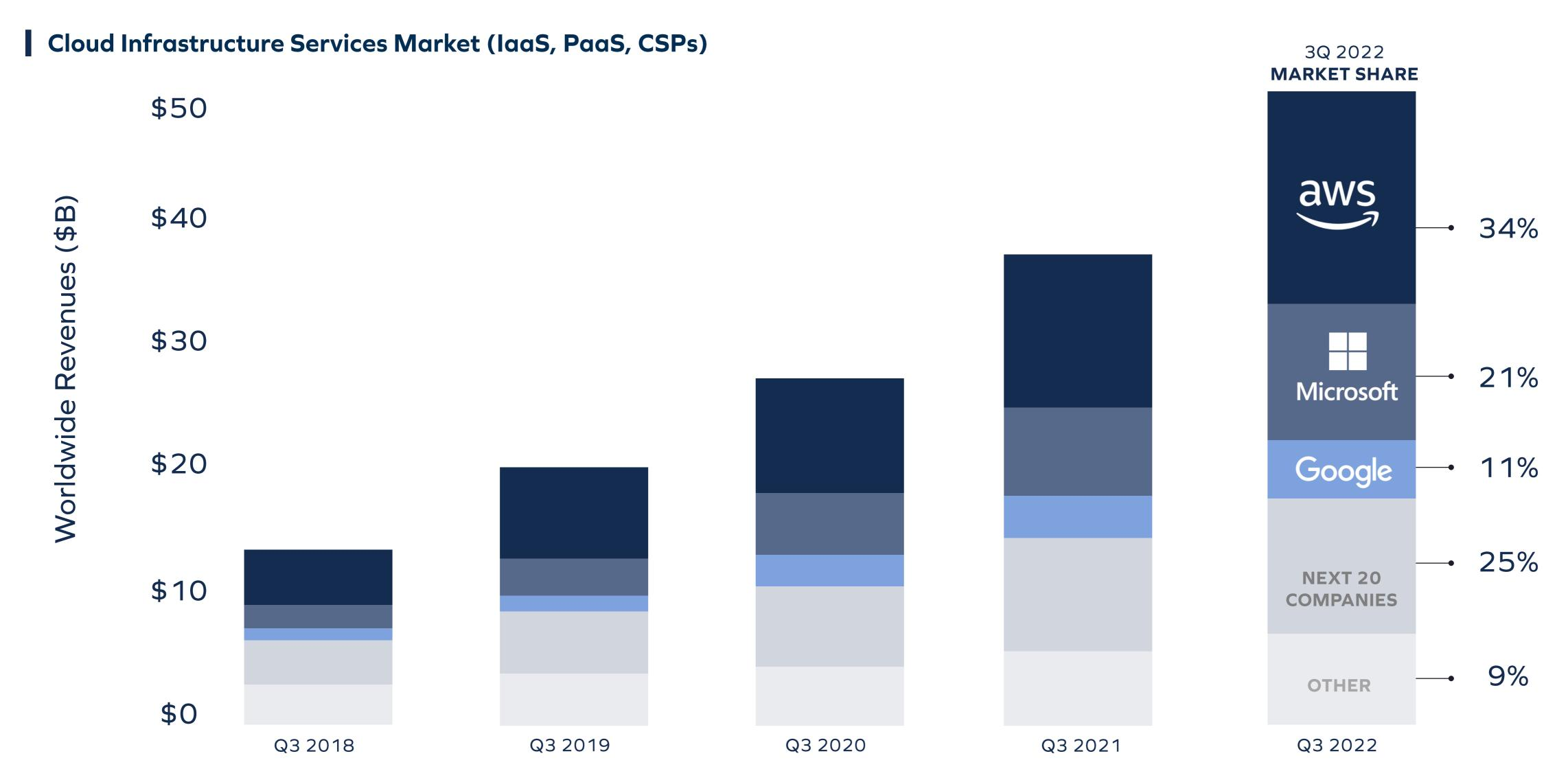
Hyperscale Cloud Revenue by Region 2022 - 2027E



Source: Structure Research

Notes: Global hyperscale cloud revenue and annual hyperscale cloud revenue refer to total and geographic revenue estimates for the world's seven hyperscale cloud platforms.

Major Tenants Comprise 65%+ of Cloud Market



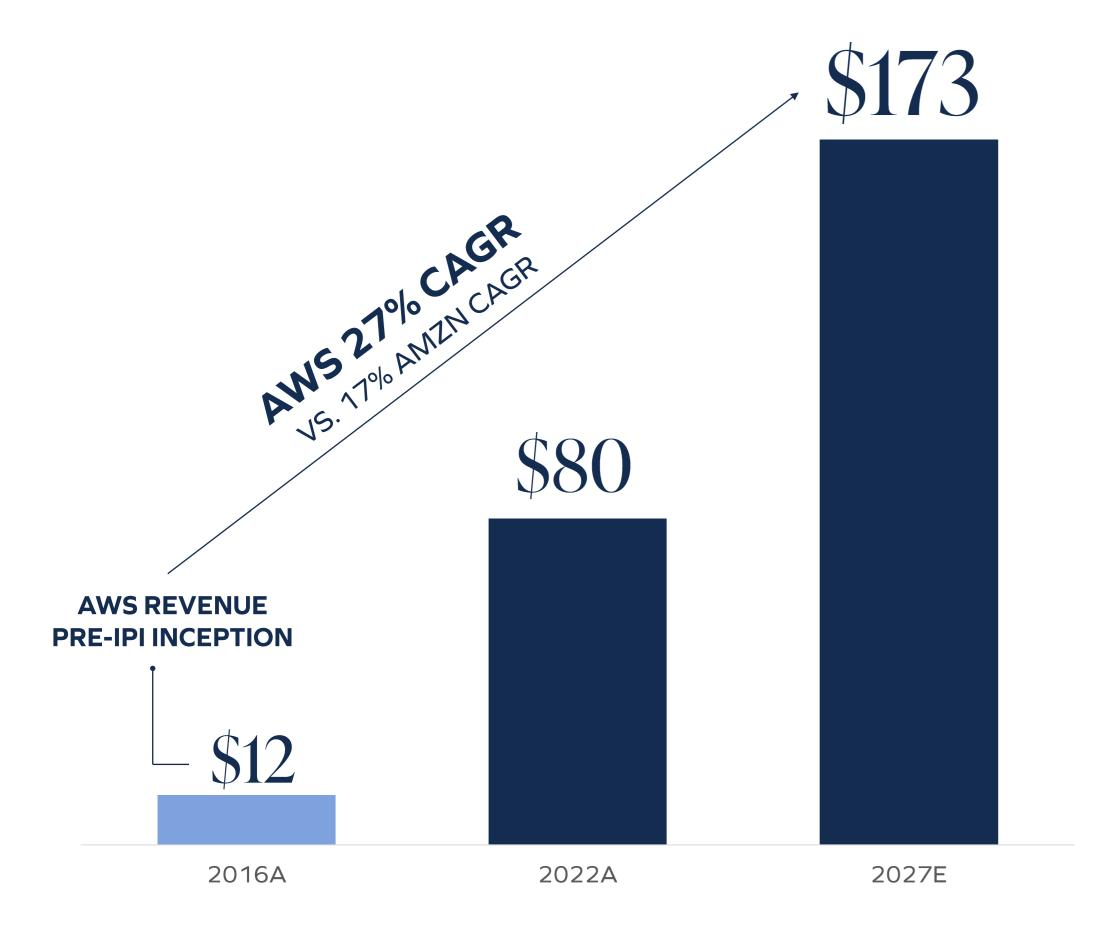
Source: Structure Research, Synergy Research Group

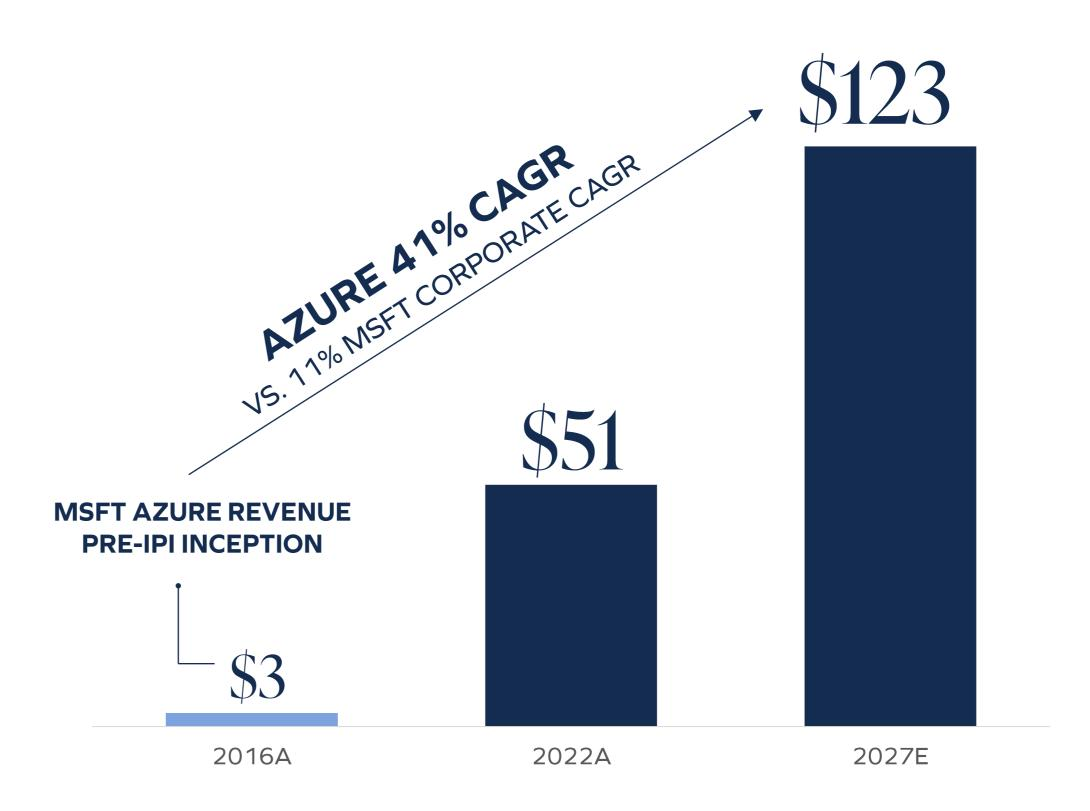
Notes: Trademarks are property of their respective owners. None of the companies illustrated have endorsed or recommended the services of IPI. Although certain of the above referenced companies are tenants of IPI-owned assets, the IPI Funds do not expect to invest in any of the referenced companies nor can there be any assurance that the IPI Funds will develop data center assets on behalf of any of the referenced companies. IPI Portfolio Data referenced includes investments across both IPI Partners II. Major Tenants represent AWS, Microsoft, and Google.

Cloud Growth Over Time - AWS and Microsoft Strong Top-line Growth Since IPI's Inception

AWS Revenue Over Time (\$B)

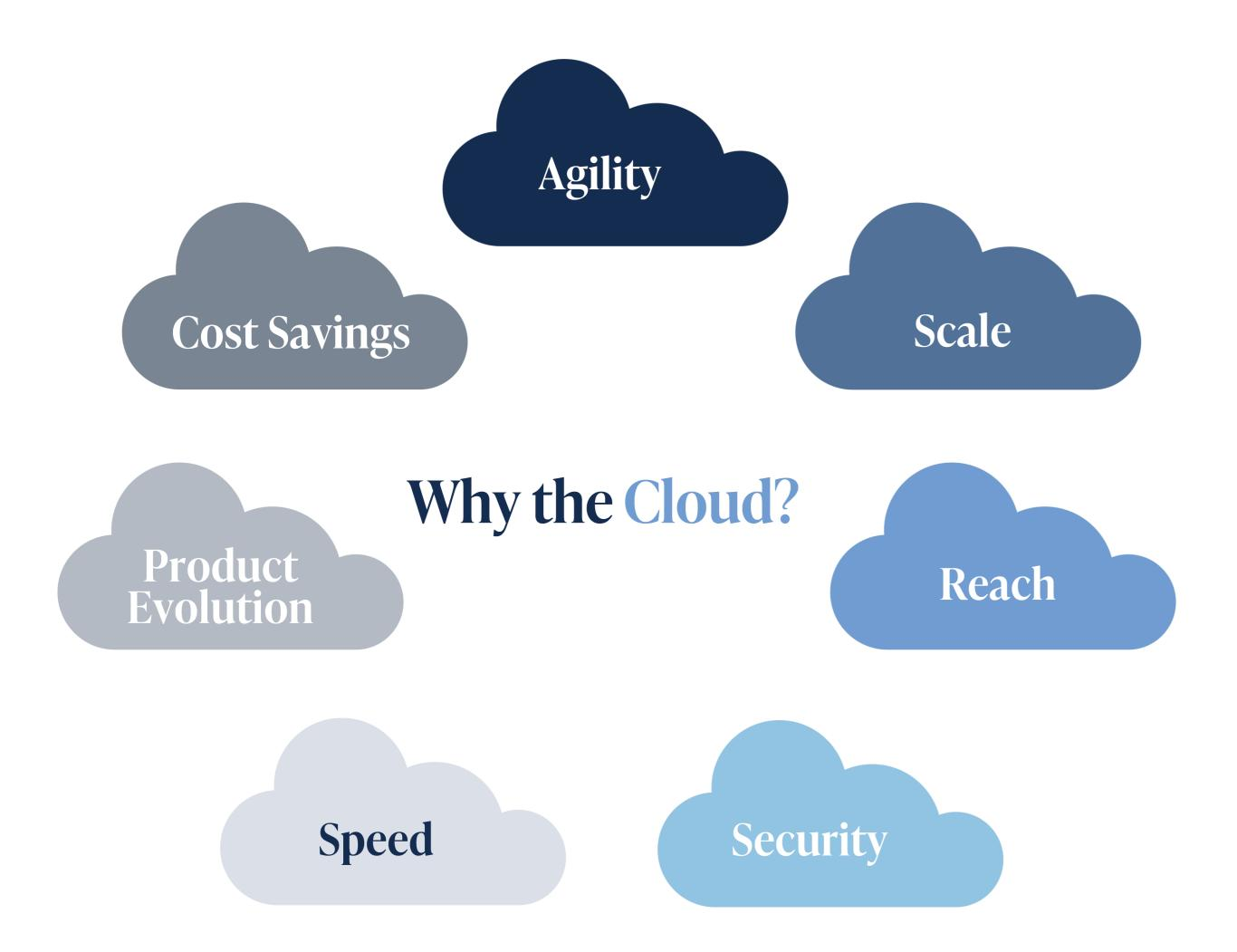
Microsoft Azure Revenue Over Time (\$B)





Source: AWS and Amazon Earnings Reports, Goldman Sachs Analyst Reports

The Cloud Plays a Critical Role in the Digital Economy



"Digital technology is a deflationary force in an inflationary economy. Businesses – small and large – can improve productivity and the affordability of their products and services by building tech intensity."

SATYA NADELLA (CEO OF MICROSOFT)

"On Cloud, we continue to see strong momentum, substantial market opportunity here, and still feels like early stages of this transformation. Constantly in conversations with customers, big and small, who are just undertaking the journey. So kind of shows you the opportunity ahead."

SUNDAR PICHAI (CEO OF GOOGLE)

"We expect technology infrastructure spend to grow yearover-year, primarily to support the rapid growth and innovation we're seeing with AWS. We expect infrastructure to represent a bit more than half of our total capital investments in 2022."

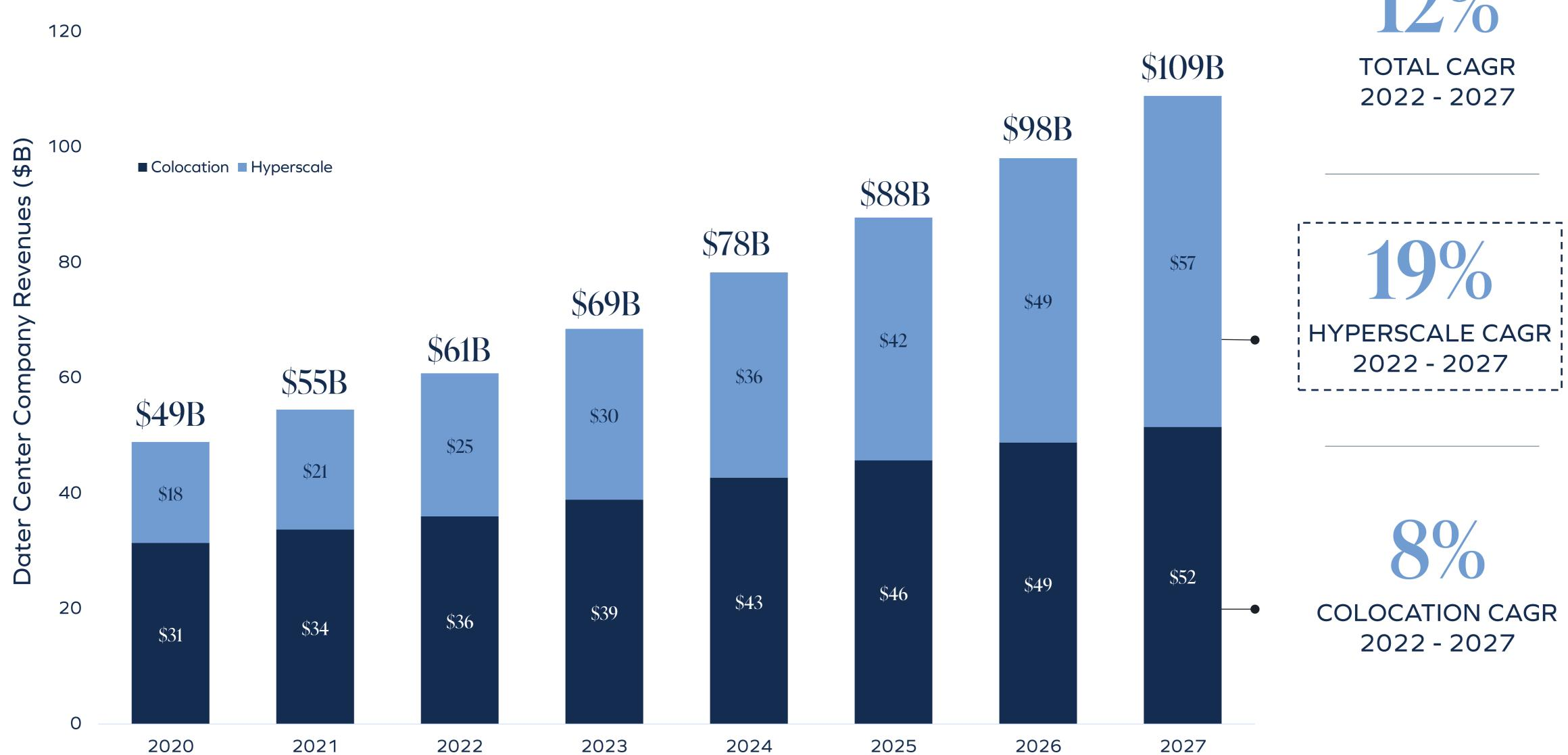
BRIAN OLSAVSKY (CFO OF AMAZON)

"We are seeing really unprecedented demand from customers, and our partners are critical to meeting this demand."

THOMAS KURIAN (GOOGLE CLOUD CEO)

Data Center Industry Scale

Global Data Center Market Size (\$B)



Why We Believe IPI Wins

Hyperscale Partnerships



- A preferred partner for the largest hyperscalers
- Deep, multi-level alignment to solve infrastructure problems across markets
- Aims to be a trusted partner with demonstrated execution

Proprietary Relationships



- Technology is in our DNA
- Alignment with tech industry
- Strategic relationships and insight
- Seeks proprietary opportunities

Vertical Integration



- Differentiated IPI team
- Proven captive developer and operator STACK
 Infrastructure
- Local presence and experience in top global markets
- Platforms with deep industry experience

Investment Flexibility

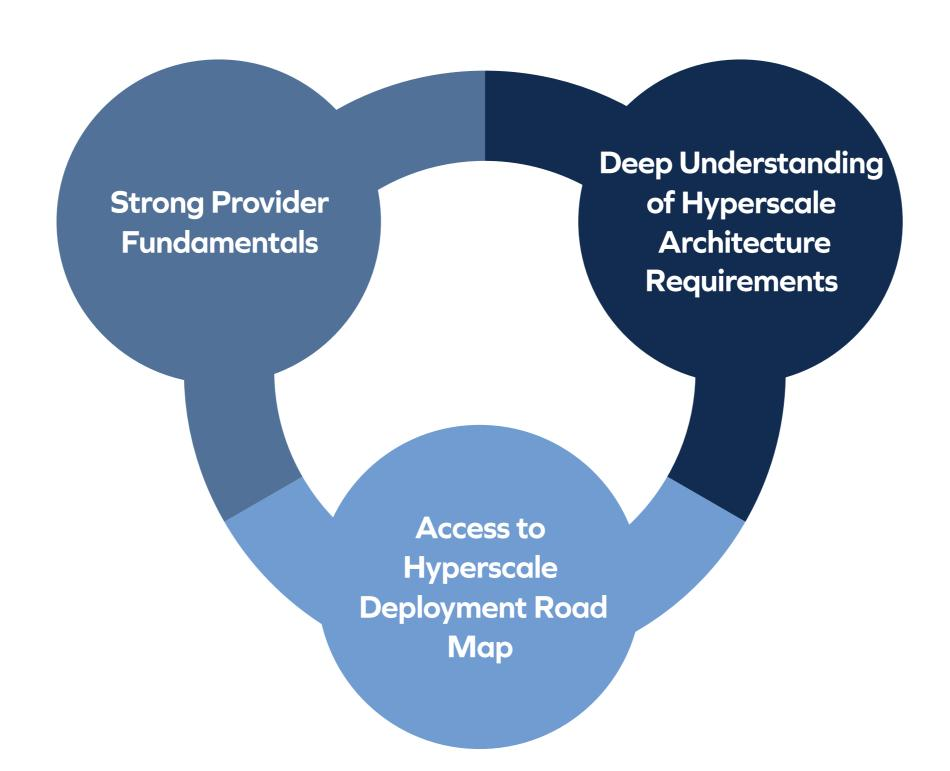


- Multiple solutions for capacity and timing needs
- Strategic land holdings
- Creative structuring with partners / JVs

Hyperscalers are Looking for Partners that Provide Integrated Solutions for their Needs Today and in the Future

Provider Fundamentals

- Existing relationships in other markets
- Deliver on time + supply chain management
- Well capitalized + long term horizon
- Multi-market, global + regional focus
- Consistent user experience + quality



Architectural Requirements

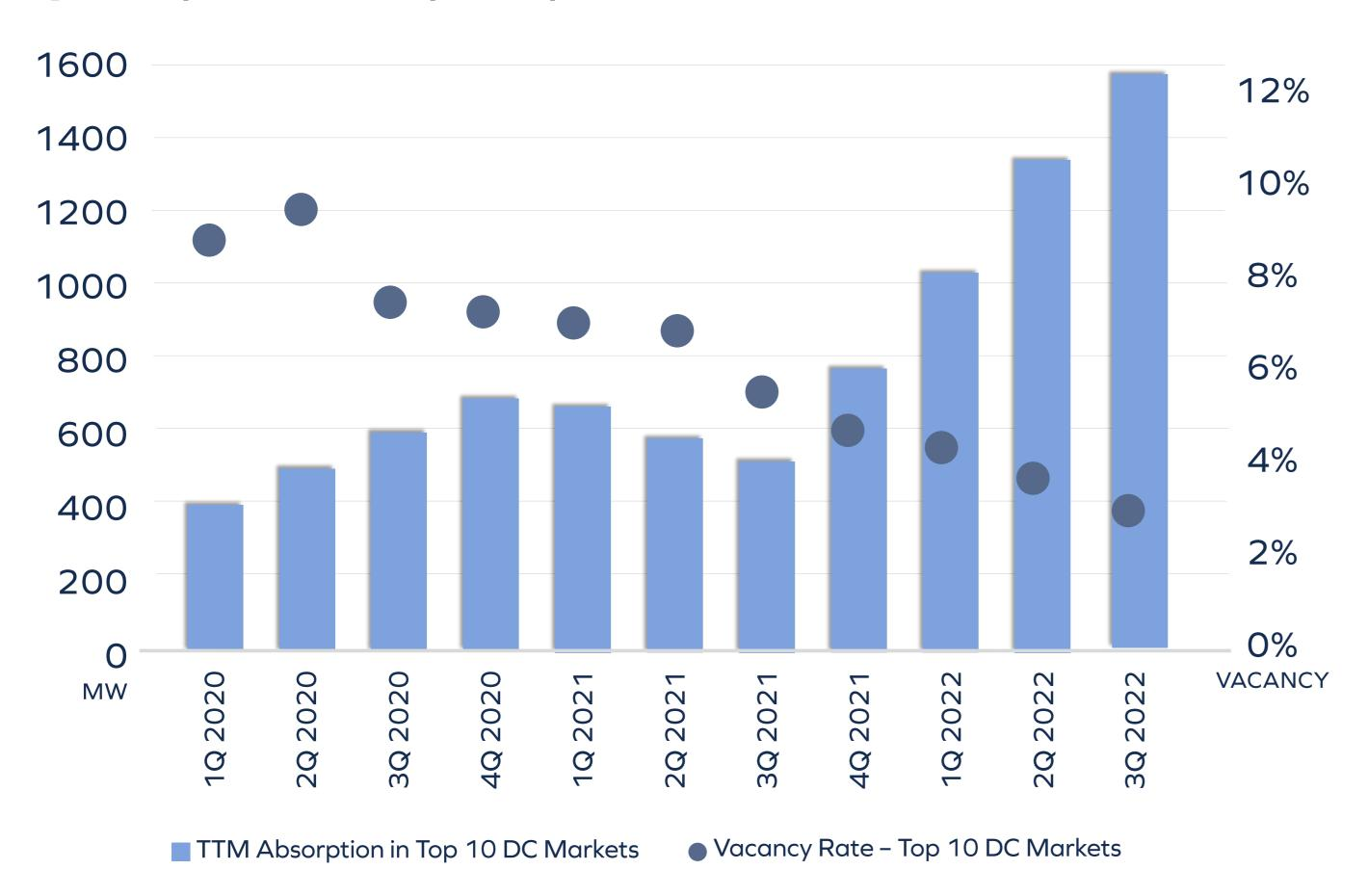
- Within designated availability zone
- Geographical redundancy
- Fiber path redundancy
- Power grid redundancy
- Campus setup separate buildings
- Connectivity to on-ramps

Development Roadmap

- Inventory + capacity planning, future Availability Zones
- Global Service Agreements
- Scaled power availability
- Sizeable runway for expansion
- Adjacent land banks

Hyperscale Growth Driving Record High Absorption, Record Low Vacancy Levels, & Increased Outsourcing

Absorption & Vacancy for Top 10 U.S. Data Center Markets



Record Leasing

RECORD LOW VACANCY RATES; NORTH AMERICAN ABSORPTION UP 28% YOY

AS OF 2Q 2022

Need for Outsourcing

HYPERSCALERS ESTIMATED TO BE
OUTSOURCING ~80% OF THEIR DATA CENTER
INFRASTRUCTURE IN 2022

CapEx Spend Growth

HYPERSCALE CAPEX SPEND GLOBALLY HAS GROWN 17% YOY

INCLUDES CAPITAL LEASES FOR AWS AND MICROSOFT

Rising Rents

UP 10-15% YEAR OVER YEAR (2022)

Opportunity Driver: Limited Supply

FUNDAMENTALS SUPPORT DEVELOPMENT IN MARKETS ACROSS THE GLOBE

Strong Absorption & Pre-Leasing

Strong absorption levels and healthy pre-leasing are common characteristics across Tier I markets

Record Low Vacancy Rates

Tier I data center markets across the globe continue to experience record low vacancy rates

Supply Constraints

Many Tier I global markets increasingly face supply constraints with scale and sector expertise becoming a competitive advantage

Ground-Up Development

Market fundamentals suitable for new ground-up development in Tier I global markets, but require access to land, power, and the ability to execute on an expedited timeline

With global scale, a far-reaching network, and an extensive development track record, IPI is well positioned to successfully develop new data centers in targeted markets

We Seek to be an Industry Leader in Responsible Data Center Investing

WE BELIEVE MANAGEMENT OF ESG ISSUES AND RESPONSIBLE INVESTMENT ARE ESSENTIAL FOR CREATING VALUE FOR INVESTORS, SOCIETY & OUR EMPLOYEES

Environmental

- Supported significant strides across our portfolio:
 - STACK operates its portfolio on 100% renewable energy and completed first green financing
 - DigiPlex's data centers utilize 100% renewable power
 - SUPERNAP Italia provides 100% certified green energy through Guaranteed Origin (GO) certificates
- Dedicated meaningful resources to optimizing design to minimize water usage and utilize renewable energy and sustainable construction materials

Social Impact

- Formulated a Diversity, Equity and Inclusion Policy
- Signed 5-year pledge to the Pension Real Estate
 Association ("PREA"), to support the growth and
 development of diverse talent in the real estate sector
- Sponsored a summer internship program aimed at providing college students from underrepresented backgrounds with exposure to real estate careers
- Launched IPI Cares, a volunteering and charitable donation matching program, encouraging and supporting employee generosity and community involvement
- Founded a Women's Leadership initiative in partnership with STACK to increase visibility and promote advancement of women in the data center sector

Governance



- Issued IPI's inaugural Responsible Investment Annual Report in 2022
- Became a signatory to the Principles for Responsible Investment (PRI) and further integrated ESG initiatives into our overall business activities
- Required all IPI platform companies to report on ESG performance to their respective boards utilizing a common framework
- Implemented a responsible contractor policy and worked with our supply chain to incorporate ESG principles and accountability into third party contracting decisions

Partnership: Relationships are at the center of everything we do; we are committed to absolute respect, trustworthiness and integrity

Our Values

Intellectual Curiosity: We believe we always have more to learn; we ask questions and seek to inspire innovation

Inclusion: Promoting Diversity, Equity and Inclusion betters our firm, our industry, and our communities, while strengthening our competitive advantage

Investment Highlights

Generational Global Opportunity

- Massive growth in data creation driving need to more facilities and larger deployments
- Key global markets undergoing rapid transformation driven by hyperscale companies
- Attractive development margins with many projects pre-leased by high quality tenants
- We believe IPI is well positioned to address globalization and larger scale of projects

Differentiated & Focused Investment Thesis

- Pure-play strategy focused exclusively on investments in data centers and complementary assets
- Alignment with tech giants to solve their infrastructure problems globally – as they grow, we both win
- Strategic capital leveraging collective networks of ICONIQ and Iron Point

Industry Leading Team

- 40+ investment professionals complemented by a team of experienced operating professionals
- Existing Funds are fully committed with foundation established for a growing international footprint

Right Strategy, Right Time

- Scaled presence alongside hyperscale partner needs to address the current sector opportunity
- Established market presence and track record with robust pipeline and competitive advantage over new entrants
- Continuation of successful strategy employed since Firm inception in 2016 with a focus on continued global expansion

Summary of Key Terms

Fund Objective	Invest in and develop high-quality data center assets and other technology and connectivity-related real assets on a global basis		
Target Fund Size	US \$4,000,000		
Sponsor Commitment	Lesser of a) \$40,000,000 and b) 1% of aggregate capital commitments		
Management Fee	150 bps, calculated on Capital Commitments during the Commitment Period and thereafter, on the sum of i) funded LP commitments plus ii) the unfunded LP commitments required to complete Investments to which the Fund has committed as of the commencement of the relevant quarter, reduced by capital contributions funded in respect of all realized investments and write-downs. Fee discounts may be available due to investment size or other considerations.		
Preferred Return	7%		
Carried Interest	20%		

19

Investment Performance

	Vintage	Total Capital Commitments	Net IRR ¹	Net Multiple ¹
IPII	2016	US \$1.5B	17%	1.7x
IPI II	2020	US \$3.8B	NM	NM
IPI III	2022	TBD	NM	NM

Notes: Please see "Important Information" beginning on page 2 and the Offering Documents for further information.

^{1.} Liquidation Net Leveraged IRRs and Liquidation Net Leveraged Multiples ("Net Performance Metrics") reflect returns calculated at the fund level after the deduction of carried interest (whether accrued or distributed), and expenses charged directly to the fund, including, but not limited to, the management fee, and are calculated from the perspective of an investor that participated in the fund's initial closing and is subject to a management fee rate of 1.5% and a carried interest rate of 20% above a 7% annualized return. Net Performance Metrics take into account all actual cash flows as of March 31, 2023. For unrealized investments, however, projected cash flows are not taken into account and each such unrealized investment is deemed to have been hypothetically liquidated at its fair value as of March 31, 2023. Net Performance Metrics take into account leverage, which may magnify returns and make them higher than what they would have been without the use of such leverage. Unleveraged target and projected performance information is available from IPI upon request. Net Performance Metrics do not reflect the investment performance experienced by any actual investor in the fund and should be considered hypothetical. Note that IPI II returns remain not meaningful as of 3/31/2023 due to the development lifecycle stages of a significant portion of the fund investments. Neither past nor projected performance is indicative of future results.

